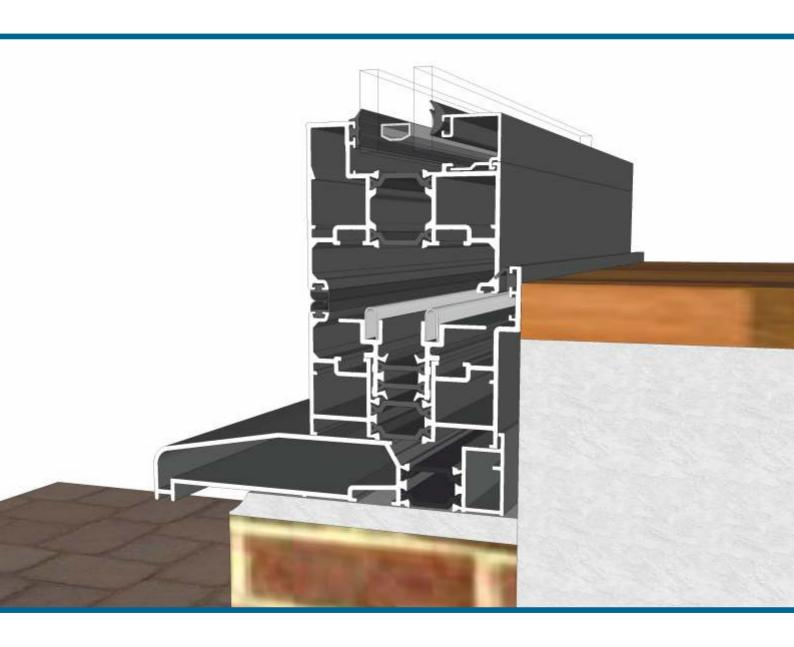
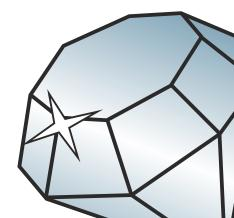
# Emperor Concealed Threshold Options








# **Standard Rebated Threshold**

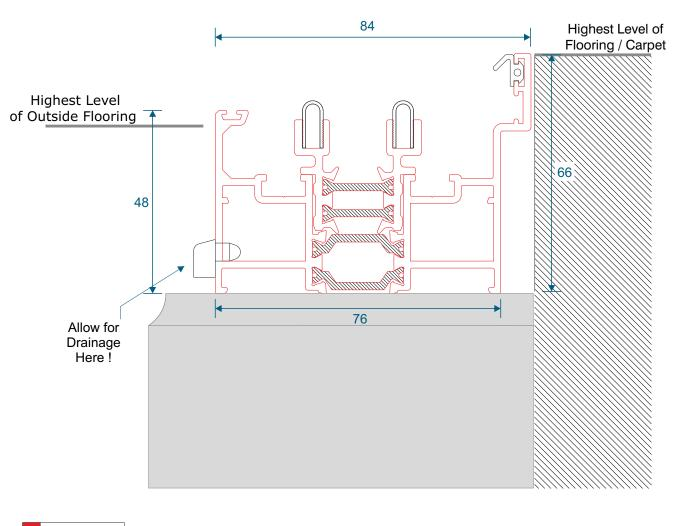
## **Open Out - No Cill**





With Patio





# **Standard Rebated Threshold**

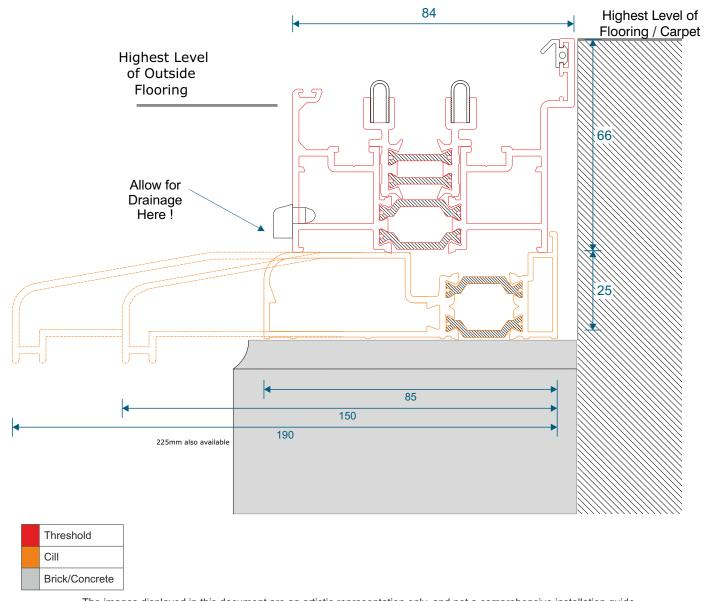
## Open Out - With 150mm Cill

With Decking



With Patio With





# **Low Rebated Threshold**

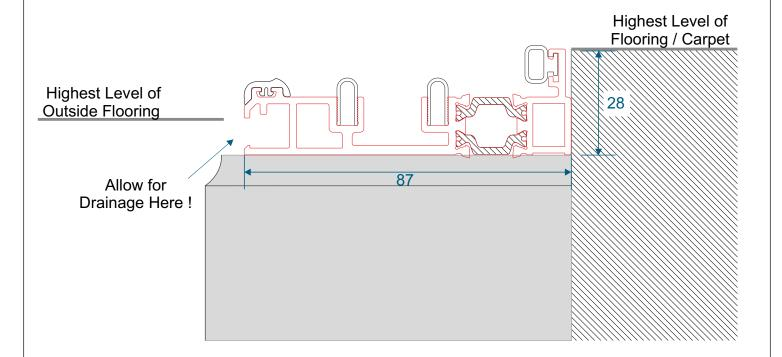
## Open Out - No Cill

With Decking










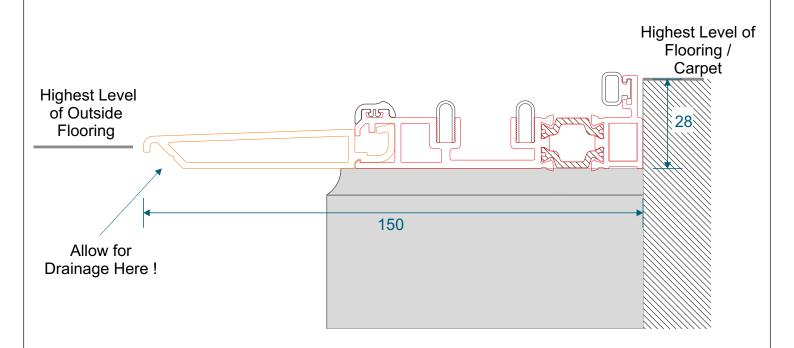


# **Low Rebated Threshold**

## **Open Out - With Clip In Cill**










# **Low Rebated Threshold**

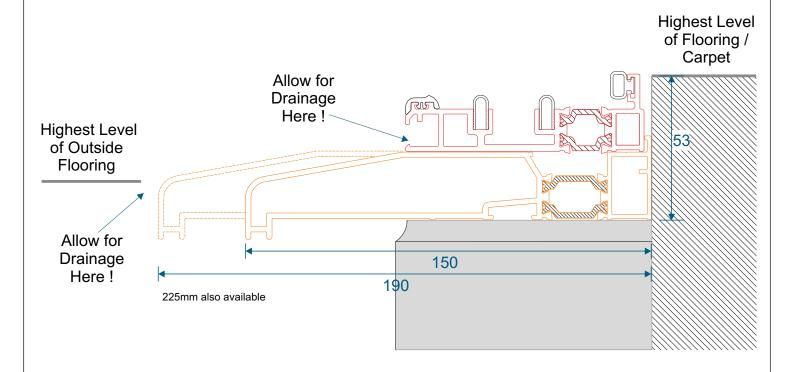
## **Open Out - With Separate Cill**





With Patio



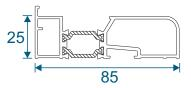


Threshold
Cill
Brick/Concrete

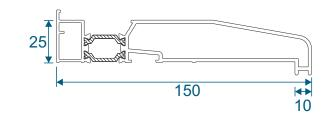
# **Cill Options & Drainage**

#### 85mm Cill - ETC451

Not available with the low rebated threshold.

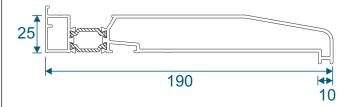


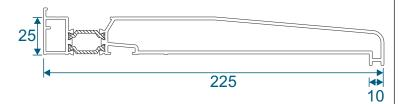
#### 150mm Cill - ETC457



#### 190mm Cill - ETC458

#### 225mm Cill - ETC479

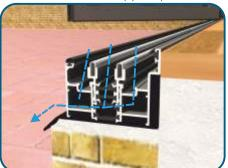





#### **Drainage**

When installing a bifold, drainage paths for the threshold need to be taken into consideration. Please discuss drainage with the installer, homeowner and installer of external flooring. The images below depict an example of each threshold and its drainage path.

Standard Rebated No Cill (Open Out)



Standard Rebated With Cill (Open Out)




Low Rebated No Cill (Open Out)



Low Rebated With Clip In Cill (Open Out)



Low Rebated With Separate Cill (Open Out)



### **Main Office & Factory**

Units 4-5, t: 01268 681612 (20 lines)

Charfleets Road, f: 01268 510058

Canvey Island, e: sales@duration.co.uk
Essex. SS8 0PQ w: www.duration.co.uk

### **Grand Design Exhibition Centre**

Unit 1 Casino Parade, t: 01268 695100

Eastern Esplanade,

Canvey Island, SatNav Directions
Essex. SS8 7FJ Use: SS8 7DN.